Colorado Oasis

Designed by Cheval Oldaker of Ecoscape Environmental Design





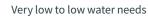
Bask in the balance of the Colorado Oasis garden with a central sweep of grasses harmonized by warm-toned blooms on one side, and cool-toned blooms on the other. Much like the canyons along the Colorado Front Range - with a sunny side on the north, a shaded side on the south, and a meandering river running through the canyon center - this garden will draw you in to enjoy some respite from the summer's heat. Colorado Oasis covers 60 square feet and features 15 native, xeric perennial varieties!



Adaptable sun exposure - full sun or part shade (minimum of 4 hrs of direct or indirect sun per day)

Planting map covers 60 sq. ft.

Blooms late spring to late summer



Hardiness maximum of 7,000 ft.

Individual Plant Information

BLUE GRAMA GRASS - Bouteloua gracilis



BLUE NATIVE HAREBELL - Campanula rotundifolia



WHITE YARROW - Achillea millefolium



A spreading clump of finely cut grayish-green, very fragrant foliage produces erect leafy stalks topped by tight clusters of flowers ranging in color from red to pink, apricot, yellow, cream and white.

Mature height 1-2' CARE: Best in hot, dry, sunny Blooms summer locations, these flowers thrive on Mature spread 2-3 Attracts bees, birds. Full sun butterflies winter. Resists deer, Low water needs rabbits

QTY.1

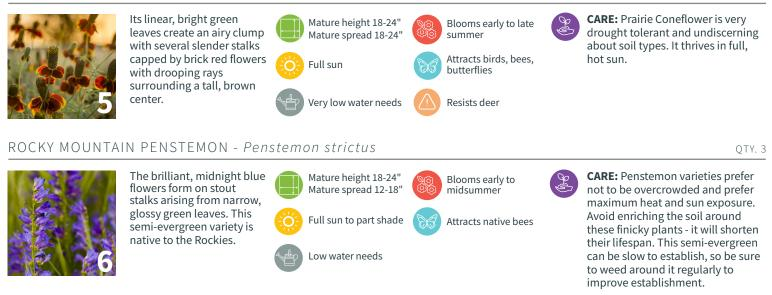
QTY. 2

QTY.1

neglect and do not need pampering. Basal foliage will remain attractive throughout the



PRAIRIE RED CONEFLOWER - Ratibida columnifera pulcherrima



Low water needs

Low water needs

SWITCHGRASS - Panicum virgatum



Switchgrass forms dense, elegantly tall strands of green, changing to deep red throughout the summer and ending the season as a burgundy wine color in the fall.



CARE: Extremely drought tolerant and grows well in any type of soil.

YELLOW COLUMBINE - Aquilegia chrysantha



Its large long-spurred, but dainty, golden flowers dangle gracefully above attractive lobed blue-green leaflets.

Mature height 2-3' Mature spread 18-24" early summer Attracts bees, birds, Full sun to part shade butterflies Resists deer,

rabbits

Blooms late spring to

CARE: Columbines are relatively short lived, so allow some of the

plants to seed and self-sow.

QTY. 2

QTY.1

QTY. 2

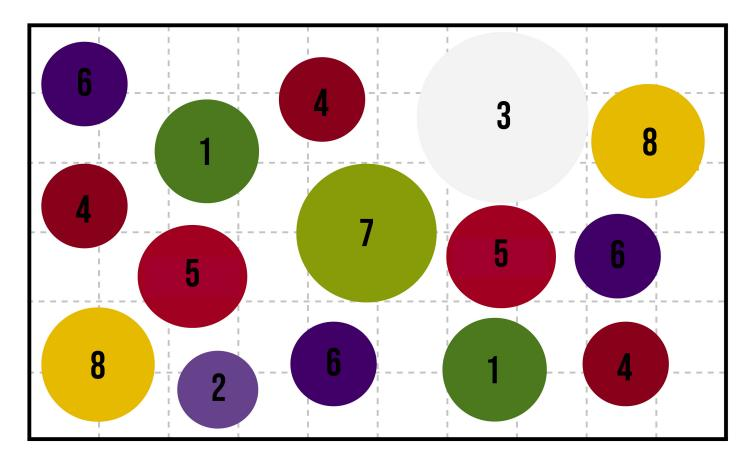
Plant Maintenance by Season

MAINTENANCE TASKS

PLANT

SPRING (AFTER FIRST GROWING SEASON)	
Cut back old growth or winter damage before new growth begins to show.	Blue Grama Grass, Common White Yarrow, Firecracker Penstemon, Prairie Red Coneflower, Rocky Mountain Penstemon, Switchgrass, Yellow Columbine
Divide mature plants, in early spring every three years, as needed.	Common White Yarrow, Prairie Red Coneflower, Switchgrass
SUMMER	
Water sparingly once established. Deadhead spent flowers to encourage new blooms.	Firecracker Penstemon Blue Native Harebell, Common White Yarrow, Prairie Red Coneflower, Yellow Columbine
If foliage becomes ragged during summer heat, cut foliage back to three inches above ground and new leaves will grow in.	Blue Native Harebell, Yellow Columbine
FALL	
Leave last blooms to self-seed and/or feed the birds come winter.	Blue Grama Grass, Firecracker Penstemon, Prairie Red Coneflower, Rocky Mountain Penstemon, Switchgrass, Yellow Columbine
Deadhead spent flowers to prevent self-sowing and spreading if this is undesired. Otherwise, leave last blooms to feed birds come winter.	Common White Yarrow
WINTER	
Leave stems standing over the winter to protect the crown from winter moisture.	Yellow Columbine

Plant-by-Number Design Suggestion



6'x10' rectangle SUGGESTED FRONT SIDE OF GARDEN

Key

- 1. Blue Grama Grass (Qty. 2)
- 2. Blue Native Harebell (Qty. 1)
- 3. Common White Yarrow (Qty. 1)
- 4. Firecracker Penstemon (Qty. 3)
- 5. Prairie Red Coneflower (Qty. 2)
- 6. Rocky Mountain Penstemon (Qty. 3)
- 7. Switchgrass (Qty. 1)
- 8. Yellow Columbine (Qty. 2)

1 box = 1 square foot

Map reflects bloom or showy foliage colors.