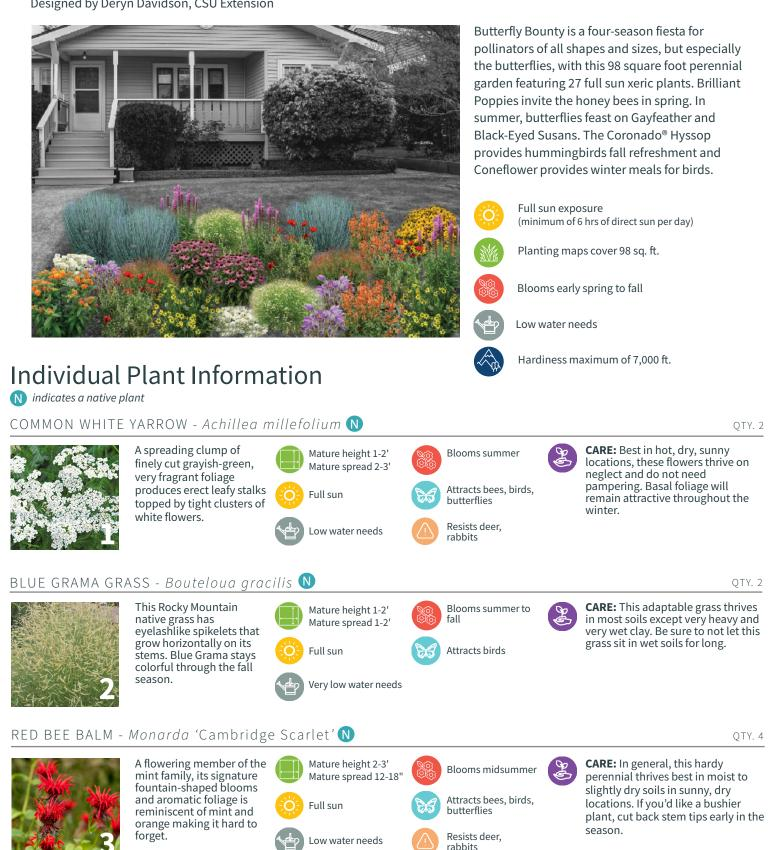
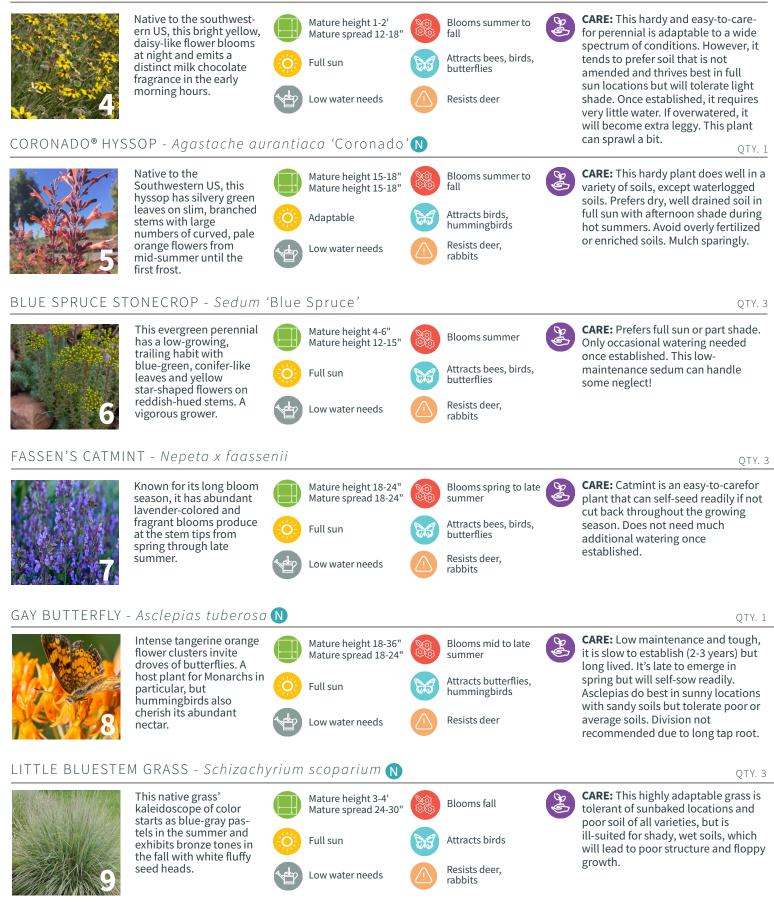
# **Butterfly Bounty**



Designed by Deryn Davidson, CSU Extension



#### CHOCOLATE FLOWER - Berlandiera lyrata N



#### PEARLY EVERLASTING - Anaphalis margaritacea N



## Plant Maintenance by Season

AINTENANCE TASKS	PLANT
SPRING (AFTER FIRST GROWING SEASON)	
Cut back old growth or winter damage before new growth begins to show.	Common White Yarrow, Blue Grama Grass, Red Bee Balm, Chocolate Flower, Coronado® Hyssop, Fassen's Catmint, Gay Butterfly, Little Bluestem Grass,Pineleaf Penstemon, Purple Coneflower
Divide mature plants in early spring every 3 years, as needed.	Common White Yarrow, Red Bee Balm, Pearly Everlasting, Pineleaf Penstemon, Purple Coneflower
"Comb out" or remove dead foliage.	Blue Spruce Stonecrop
SUMMER	
Deadhead spent flowers to encourage new blooms and/or minimize self-seeding.	Common White Yarrow, Red Bee Balm, Chocolate Flower, Fassen's Catmint, Gay Butterfly, Pearly Everlasting
Water sparingly once established.	Coronado® Hyssop, Fassen's Catmint
FALL	
Leave last round of blooms to self-seed and/or to provide food for birds.	Blue Grama Grass, Chocolate Flower, Gay Butterfly, Little Bluestem Grass, Purple Coneflower
Do not prune or cut back! Plant susceptible to winter damage if pruned. It's best to wait until spring.	Coronado® Hyssop
Deadhead spent flowers to prevent self-seeding if this is undesired. Otherwise, leave last blooms to feed birds come winter.	Common White Yarrow, Red Bee Balm, Fassen's Catmint

## Plant-by-Number Design Suggestions

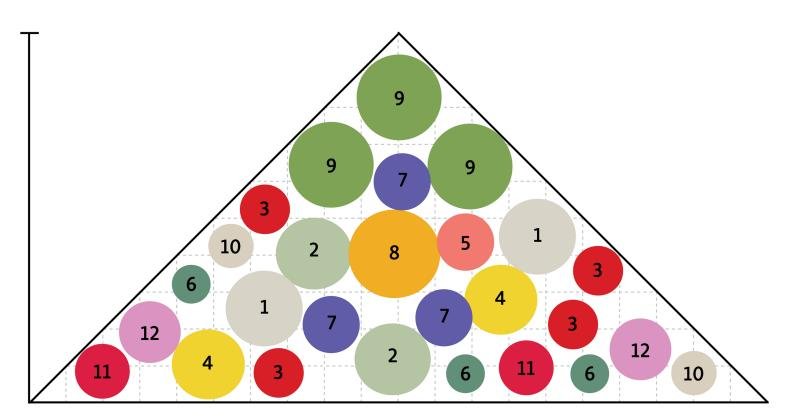
### Key

- 1. Common White Yarrow (Qty. 2)
- 2. Blue Grama Grass (Qty. 2)
- 3. Red Bee Balm (Qty. 4)
- 4. Chocolate Flower (Qty. 2)
- 5. Coronado<sup>®</sup> Hyssop (Qty. 3)
- 6. Blue Spruce Stonecrop (*Qty. 3*)

- 7. Fassen's Catmint (Qty. 3)
- 8. Gay Butterfly (Qty. 1)
- 9. Little Bluestem Grass (Qty. 3)
- **10. Pearly Everlasting** (*Qty. 2*)
- 11. Pineleaf Penstemon (Qty. 2)
- **12.** Purple Coneflower (*Qty. 2*)

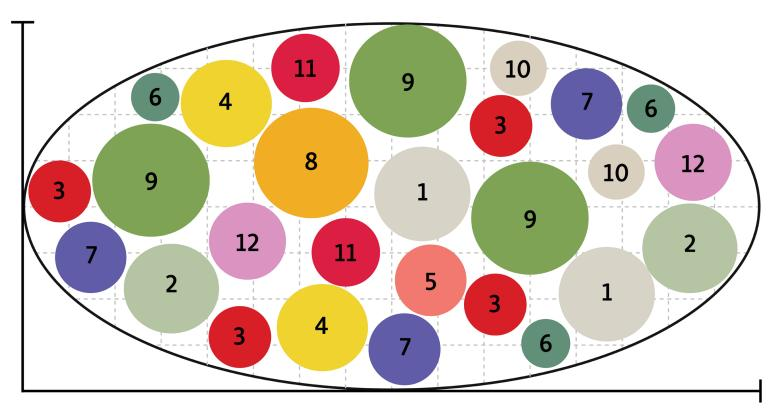
1 box = 1 square foot

Maps reflect showy bloom or foliage color.

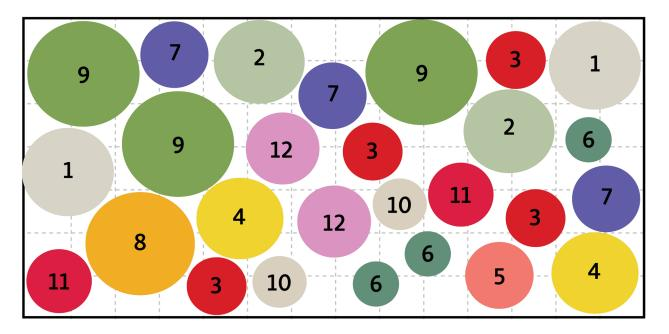


20' x 10' triangle SUGGESTED FRONT SIDE OF GARDEN

## Plant-by-Number Design Suggestions



8' x 16' oval SUGGESTED FRONT SIDE OF GARDEN



7' x 14' rectangle SUGGESTED FRONT SIDE OF GARDEN