Golden Hour

Designed by Annie Barrow of Denver Botanic Gardens in collaboration with Northern Water



Bring the warmth of "golden hour" to your yard. This magical time, just before sunrise or sunset, basks our Colorado foothills and mountains in golden, glowing light. Mimic this warmth all season long with the Golden Hour garden, perfect for planting along the Front Range and at higher elevations.

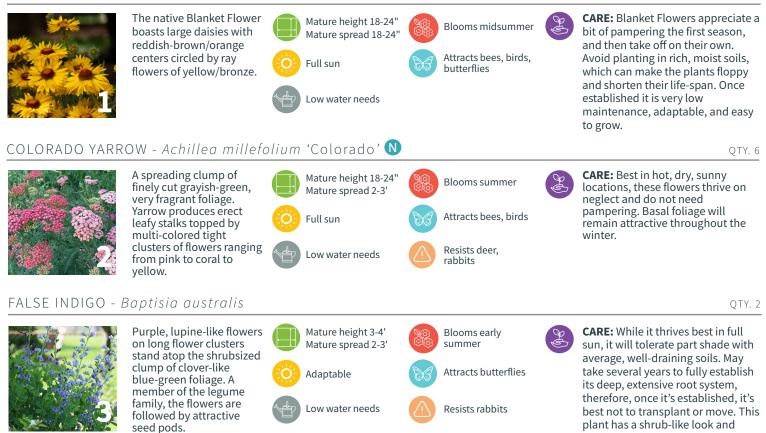


habit.

Individual Plant Information

N indicates a regionally native plant

BLANKET FLOWER - Gaillardia aristrata N



QTY. 5

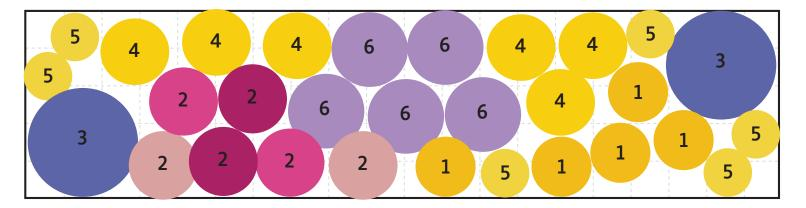
'GOLDEN BABY' GOLDENROD - *Solidago* 'Golden Baby' N





Plant Maintenance by Season

IAINTENANCE TASKS	PLANT
SPRING (AFTER FIRST GROWING SEASON)	
Cut back old growth or winter damage before new growth begins to show.	Colorado Yarrow, False Indigio, 'Golden Baby' Goldenrod, 'Meresa Yellow', Pineleaf Penstemon
Divide mature plants in early spring every 3 years, as needed.	Blanket Flower, 'Golden Baby' Goldenrod, 'Meresa Yellow' Pineleaf Penstemon
SUMMER	
Deadhead spent flowers to encourage new blooms and/or minimize self-seeding.	Blanket Flower, Colorado Yarrow, 'Golden Baby' Goldenrod, Native Lavender Bee Balm
FALL	
Leave last round of blooms to self-seed and/or to provide food for birds.	Colorado Yarrow, False Indigo, 'Golden Baby' Goldenrod
Deadhead spent flowers to prevent self-seeding if this is undesired. Otherwise, leave last blooms to feed birds come winter.	Blanket Flower, Native Lavender Bee Balm



5' x 20' rectangle SUGGESTED FRONT SIDE OF GARDEN

Plant-by-Number Design Suggestions



1. Blanket Flower (Qty. 5)

2. Colorado Yarrow (Qty. 6)

3. False Indigo (Qty. 2)


4. 'Golden Baby' Goldenrod (Qty. 6)

5. 'Meresa Yellow' Pineleaf Penstemon (Qty. 6)

6. Native Lavender Bee Balm (Qty. 5)

1 box = 1 square foot

Maps reflect showy bloom or foliage color.



10' x 10' square SUGGESTED FRONT SIDE OF GARDEN