Dappled Daydream

RESOURCE

CONSERVATION MADE EASY

Designed by Susan Carter of the City of Grand Junction



Add color and light to the shaded areas of your yard with the Dappled Daydream garden. These shade loving perennials appreciate a bit of protection from the hot Colorado sun, and will thrive in the dappled light under a tree. Many of these adaptable plants are native to Colorado and will thrive at both Front Range altitudes and further west up to about 7,500 feet.



Part shade exposure (Requires only 4 hours of direct or indirect sun per day)



Plant by Number maps cover 60 sq. ft.



Peak bloom spring to summer



Low to medium water needs



Hardy to 7,500 ft. in altitude

Individual Plant Information

N indicates a regionally native plant

LADY'S MANTLE - Alchemilla mollis 'Thriller'

QTY. 2

QTY. 2

OTY. 2



A broad clump of large, gray-green, scalloped leaves covered with felt-like hairs. Showered by open clusters of pale chartreuse flowers in late spring and early summer.



Mature height 18-24" Mature spread 18-24"



Blooms spring to summer

Attracts

butterflies



CARE: Fairly low-maintenance plant that does appreciate some regular moisture in warmer climates. A truly shade-tolerant plant.

Medium water needs

ANISE HYSSOP - Agastache foeniculum N



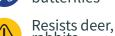
Mature height 2-4' Mature spread 18-24"



Blooms summer to fall







season to establish the root system. Make sure the soil is well drained, as Hyssop does not tolerate soil that is constantly wet. After it is established, it is very drought-tolerant. Anise Hyssops prefer more shade than other,

more southern varieties.

CARE: Water regularly for the first



This native variety of hyssop boasts spikes of lavender blue flowers atop triangular, dark green leaves on stout, square stems.



Adaptable

Adaptable



Low water needs



ROCKY MOUNTAIN PENSTEMON - Penstemon strictus 🚺



Mature height 18-24" Mature spread 12-18"



Blooms summer



Attracts bees, birds, butterflies



CARE: This adaptable native plant can perform well in a variety of locations, including in hot, full sun areas. Avoid enriching the soil around these finicky plants- it will shorten their lifespan. This semievergreen can be slow to establish, so be sure to weed around it regularly to improve establishment.



The brilliant, midnight blue flowers form on stout stalks arising from narrow, glossy green leaves. This semievergreen variety is native to the Rockies.









Low water needs

QTY. 3

QTY. 3



Five-lobed, evergreen leaves form a tight mound, producing slender stalks of pink, bell-like flowers in early summer. Native to the mountains of New Mexico.



Mature height 8-10" Mature spread 8-12"

Low water needs

Adaptable



Blooms summer



Attracts bees, hummingbirds

Resists deer



CARE: This relatively lowmaintenance plant appreciates well drained soil and shade. Appreciates a layer of winter mulch.

WINDFLOWER - Anemone multifida N



Deeply cut dark green leaves form a rounded clump with wiry stems rising to reddish-purple flowers with bright yellow stamens.



Mature height 1-2' Mature spread 12-18"



Blooms early summer

Attracts bees,



CARE: This relatively low maintenance, nativé windflower variety appreciates well drained soil and light shade.

Medium water needs

Part shade



Resists deer, rabbits

butterflies

YELLOW COLUMBINE - Aquilegia chrysantha N



Mature height 2-3' Mature spread 18-24"



Blooms late spring to summer





Attracts bees, birds, butterflies



CARE: Columbines are relatively short lived, so allow some of the plants to go to seed and self-sow by leaving spent blooms in the fall.



Its large, long-spurred, yet dainty golden flowers dangle gracefully above attractive, lobed, bluegreen leaflets.





Adaptable



Low water needs

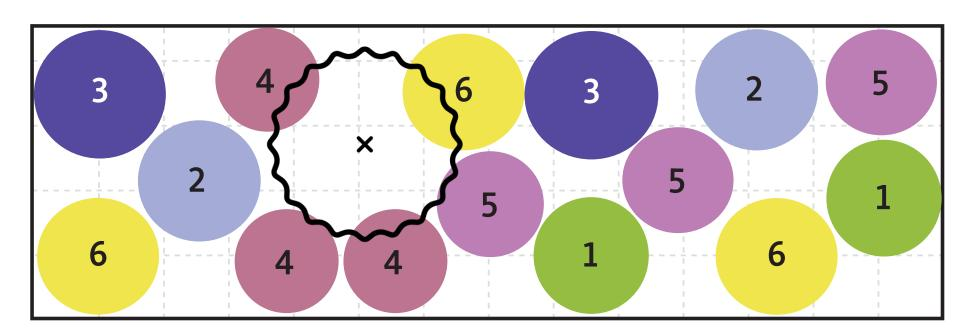


Resists deer, rabbits

Plant Maintenance by Season

MAINTENANCE TASKS	PLANT
SPRING (AFTER FIRST GROWING SEASON)	
Divide mature plants in early spring every 3-4 years, as desired.	Lady's Mantle, Windflower
Cut back old growth or winter damage in mid to late spring.	Anise Hyssop, Rocky Mountain Penstemon, Sandia Coral Bells, Yellow Columbine, Windflower
SUMMER	
Deadhead spent flowers to encourage new blooms and compact growth, or to minimize self-seeding.	Lady's Mantle, Anise Hyssop, Sandia Coral Bells, Yellow Columbine
FALL	
Leave last round of blooms to self-seed and/or provide food for birds. Do not prune or cut back! Plant susceptible to winter damage if pruned.	Rocky Mountain Penstemon, Sandia Coral Bells, Yellow Columbine Anise Hyssop, Yellow Columbine

Plant by Number Design Suggestions



Plant by Number Design Suggestions

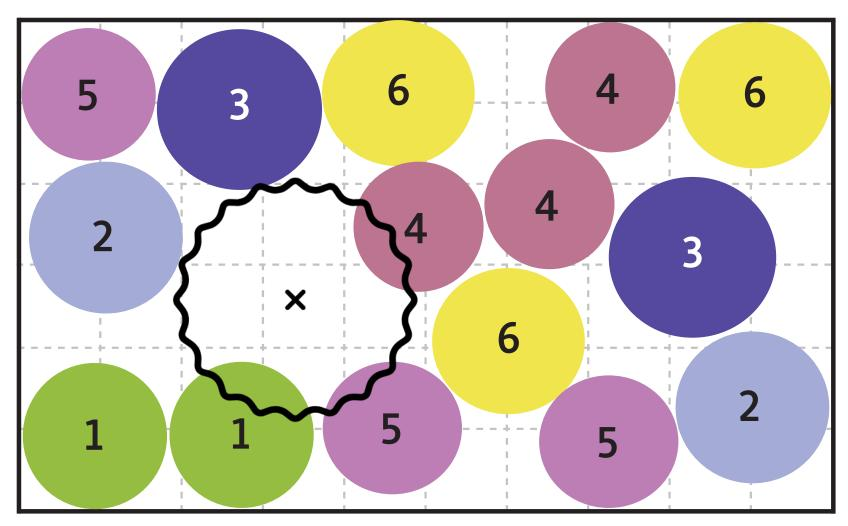
Key

- 1. Lady's Mantle (Qty. 2)
- 2. Anise Hyssop (Qty. 2)
- 3. Rocky Mountain Penstemon (Qty. 2)
- **4. Sandia Coralbells**(*Qty. 3*) **5. Windflower** (*Qty. 3*)
- 6. Yellow Columbine (Qty. 3)



Possible new or existing tree *Not to scale

1 box = 1 square foot Map reflects bloom or showy foliage colors.



6'x10' rectangle SUGGESTED FRONT SIDE OF GARDEN